WAVEPACE® FWO-X1

Universal wall outlet for the FTTH subscriber connection





- Multifunctional junction box with 4 ports LC or 2 ports SC for fiber connection in network level 5
- Extremly compact dimensions 80 x 80 x 29 mm (W x H x D)
- Installation options for cavity wall box (60 mm mounting dimension), wall mounting, DIN rails and as click-on for DIY installation without access to the possibly pre-assembled fiber optics
- Versatile cable entries for all installation cases, from all sides as well as from behind
- 4 adapter positions possible (from freely accessible patch cord connection to fully secured)
- Single port access possible through individual housing cutouts
- Stable and pleasing housing made of white polycarbonate

- Large and free access area due to contour design for safe handling access
- Hinged splice tray with molded universal splice protector holder for crimp, heat shrink or Micro Smouv (Mini HS) splice protectors
- Integration option of reflector elements, also inline for remote service
- Stable bearing of the splice cassette to avoid pressure on the connectors during assembly
- Cable and wire entry opening also allows LC and SC connectors to be fed through
- Available versions: Empty housing, pre-terminated with adapters and/or pigtails and with in-house "pizza box" style cable on roll-off carton
 All pre-assembled adapters provide spring-loaded protection hood
- (shutter)

Parameter	FWO-X1-empty	FWO-X1-	FWO-X1-	FWO-X1-	FWO-X1-	FWO-X1-	FWO-X1-
	rwo-x r-empty	SC/APC-2	LC/APC-1	LC/APC-2	SC/APC-2-2F	LC/APC-1-2F	LC/APC-2-4F
Application	-	Splice/patch					
Interface	-	2 x SC/APC simplex adapters	1 x LC/APC duplex adapters	2 x LC/APC duplex adapters	2 x SC/APC simplex adapters & 2 x pigtails	1 x LC/APC duplex adapter & 2 x pigtails	2 x LC/APC- duplex adapter & 4x Pigtails
Dimensions (H x W x D) [mm]	80 × 80 × 29						
Mounting options	On a cavity wall box (60 mm mounting dimension), wall mounting, DIN rails (horizontal & vertical) and as click-on for DIY installation with pre-assembled fiber optics						
Material wall outlet	Plastic material ABS (LSOH, RoHS, REACH compliant, Ul-94V0)						
Color	White						
Cable feed	From the bottom up to 5 mm, up to 4 mm from the top, left and right side and generally from the back						
Adapter quality	 Adapter with ceramic sleeve and spring-loaded protection hood for dust an laser protection (shutter) 						
Connector quality	- -			Grade B, Level 1 classification according DIN EN IEC 61753-1:2019-10 with ceramic ferrule			
Insertion loss IL [dB max.]	-			0,25			
Return loss RL [dB min.]	-				65		
Safety	Cover of the FWO-X1 can additionally be secured with a screw						
Special features	For self assembly with adapters and pigtails				-		
Order No.	10418800	10418822	10418820	10418825	10418823	10418821	10418824

Construction of the individual components

- 1 Self-locking cover
- 2 Screw cover, self locking 3 Locking screw
- 4 Click-on frame
- 5 Hinged splice tray, mounted
- 6 Basic housing







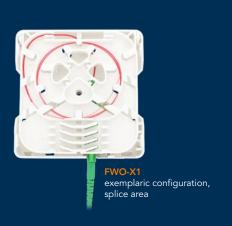
Further options can be found on the next page.




WAVEPACE® FWO-X1

Universal wall outlet for the FTTH subscriber connection

Parameter	FWO-X1-xx-SC/APC-4F	FWO-X1-xx-LC/APC-4F	FWO-X1-xx-LC/APC-4F-VF				
Application	Splice/patch						
Interface	2 x SC/APC simplex adapters & pre-assembled cable (4 fibers)	2 x LC/APC duplex adapters & pre-assembled cable (4 fibers)	1 x LC/APC duplex adapter with external shutter & 2 LC/APC connectors terminated on pre-installed cable (4 fibers)				
Dimensions (H x W x D) [mm]	80 × 80 × 29						
Mounting options	On a cavity wall box (60 mm mounting dimension), wall mounting, DIN rails (horizontal & vertical) and as click-on for DIY installation with pre-assembled fiber optics						
Material wall outlet	Plastic material ABS (LSOH, RoHS, REACH compliant, UI-94V0)						
Color	White						
Cable feed	From the bottom up to 5 mm, up to 4 mm from the top, left and right side and generally from the back						
Adapter quality	Adapter with ceramic sleeve and spring-loaded protection hood for dust an laser protection (shutter)						
Connector quality	Grade B, Level 1 classification according DIN EN IEC 61753-1:2019-10 with ceramic ferrule						
Insertion loss IL [dB max.]	0,25						
Return loss RL [dB min.]	65						
Safety	Cover of the FWO-X1 can additionally be secured with a screw						
Special features	In-house cable Ø 2,65 mm using G.65 Non-used 2 fibers are stored in the splice tray	7.A2 fiber, fire protection class B2ca-s1a, –	d0, a1; cable lenght options see below Non-used 2 fibers (blue, yellow) with 900 µm primary coating, approxima- tely 80 cm routed and stored in splice cassette, adapters equipped with external dust and laser shutters				
Order No.	15 m 10418811 30 m 10418813 50 m 10418815	15 m 10418801 20 m 10418802 30 m 10418803 50 m 10418805 80 m 10418808 100 m 10418809	15 m 10418831 30 m 10418833 50 m 10418835				








Option to install the connector insi outlet to avoid unautorized access

Further product versions



Special configuration in accordance with the specifications of the German subsidized fiber optic rollout



Pre-assembled "Pizza box" With in-house cable on roll-off carton, available in differnet cable lenghts (please refer to the table)

